
# outcropping collection













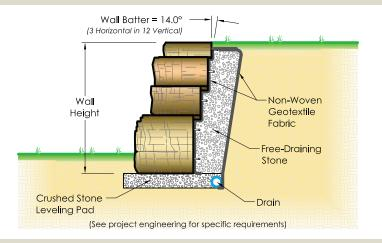
## OUTCROPPING COLLECTION

inviting, enhancing, enduring

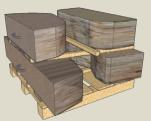
www.brownsconcrete.com

#### **FEATURES**

- Beautiful weathered stone textures.
- Consistent dimensions = fast installation.
- Quality materials = long term durability.
- Engineered, interlocking units suitable for any application.
- Multiple natural color blends.



Rosetta is a fully engineered system, capable of performing in any structural application. For details, specifications, and over 200 predrawn cross-sections please visit the license holder's website at www. discoverrosetta.com/engineering



Sample Pallet

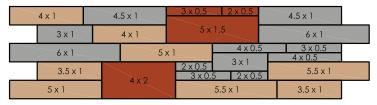
#### Pallet A: CORNER

Same unit dimensions as in Pallet A, but with additional finish on back side. For use at 90 degree corners or as coping units.





Pre-drawn patterns and custom layout software save time in estimating and installation.




Download at www.brownsconcrete.com

### Pallet A: 18s.f., 3,885 lbs



#### Pallet B: 18s.f., 3,880 lbs



#### Pallet C: 18s.f., 4,008 lbs

